

NEWTON: 60-2572F.1






Elevation E Elevation A



Elevation F



2,611 sq ft







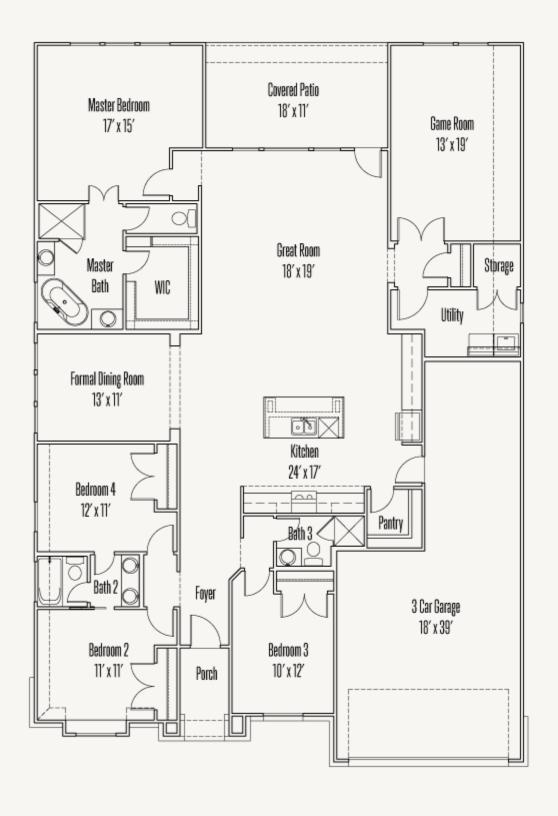


4 Bedrooms 3 Bathrooms 1 Story 3 Car Garage



NEWTON: 60-2572F.1

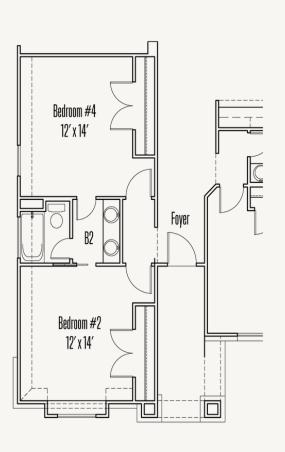
FLOOR PLAN_A



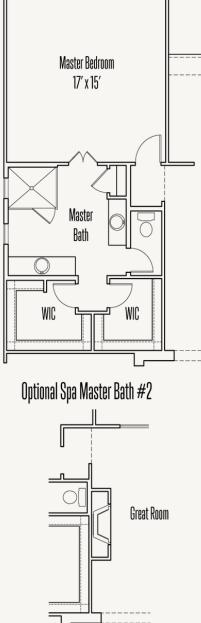


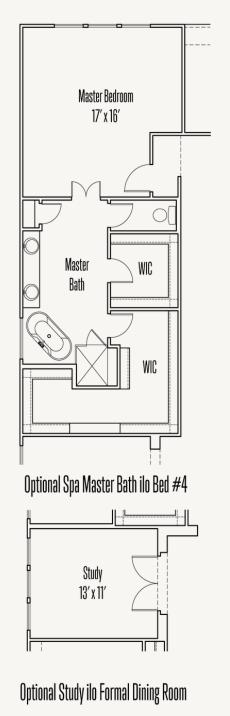
NEWTON: 60-2572F.1

OPTIONS_1



Optional Extended Bed #2 and Bedroom #4





Optional Fireplace at Great Room



NEWTON: 60-2572F.1

OPTIONS_2

